

# **Product Catalog**

Outfit for Life (IIII

www.4are.com

# Construction

# Quality

A.R.E.'s facilities are ISO certified which means we hold every product to the same high production and quality standards. Most hardware is 500 hour salt spray rated to OEM specifications.

f

е d С

a

### Finish

- Clear Coat Exterior
- Automotive Grade Paint

### **Structure**

- Sandable Primer Gelcoat
- Unique Polyester Resin Fiberglass Laminate
- E Low Filled Resin Fiberglass

- **Reinforced Roof**
- Extra Reinforcement



The weight of the cover rests on the height adjusters to protect your truck from unnecessary

### Low profile composite clamp



Modular baserail with weather-resistant seal



paint wear.





# Why Buy A.R.E.?

### Peace of Mind Largest single brand manufacturer of truck caps and hard tonneau covers in the U.S.A. Yes No Four decades dedicated to manufacturing truck caps Yes A Few Only ISO certified truck cap manufacturer in the U.S.A. Yes No Over 600 dealers in North America Yes A Few Factory trained/certified sales and technical staff at dealerships across the country Yes No OE quality hardware with corrosion-resistant coating Yes No OE quality lock with OE quality features Yes No D.O.T. approved safety glass Yes Yes D.O.T. approved brake light Yes Yes Heavy-duty door and window frames Yes A Few Extra reinforcement on cap corners and stress areas Yes Some

Yes	A Few
Yes	A Few
Yes	Most
	Yes

### **Features and Options**

More standard features than other brands	Yes	No
Remote keyless entry (locks and unlocks with your vehicle's power locks)	Yes	A Few
Fastest delivery in the industry (ask about express delivery!)	Yes	No

Limited LIFETIME Warranty





Warranties	A.R.E.	Competition
Limited lifetime warranty on paint and structure	Yes	Some
3 Year warranty on locks	Yes	1 Year
3 Year warranty on brake lights	Yes	1 Year
5 Year warranty on gas props	Yes	A Few

### A.R.E. Tonneau Cover Specifics

LSII Series rated #1 by consumers (2004 Frost and Sullivan Award)	Yes	No
Modular baserail with weather-resistant seal for LSX and LSII Series	Yes	No
Patented lift assist system on LSX and LSII Series	Yes	A Few
Low profile composite clamp technology for LSX and LSII Series	Yes	No
Scissor hinge for improved front fit on LSX Series	Yes	A Few
Integrated remote keyless entry on LSX Series	Yes	No
Optional Sport Wing with Hella® light	Yes	No
Sol-A-Ray solar power keyless entry	Yes	No

### Our Commitment To Be the Best You Can Buy

A.R.E. has always taken pride in providing the highest quality products possible. Our commitment to a higher quality standard was established at the founding of our company in 1969 and has remained our highest priority. Today, more than ever, we recognize that our customers work hard for their money and deserve the best value possible when buying one of our products. With this in mind, we continue to strive to maintain our commitment to you.



The Only ISO Certified

Truck Cap Manufacturer

in the USA

FROST ゲ SULLIVAN Best Brand of Tonneau Covers Award

In a consumer survey conducted by Frost and Sullivan, the A.R.E. LSII Series was chosen by tonneau cover owners to be the best in durability, fit, function, and style. Consumer's Digest rated as a Best Buy

Chrysler Design and Aftermarket Excellence Award

# **LSX**<sup>™</sup> Tonneau Cover Series

# Premium Fit and OEM Styling

12 08

Complement your truck's body lines with the incomparable LSX Series tonneau cover. The best components and multiple adjustment points provided by our scissor hinge technology means you get the best fit possible. The LSX Series projects the best quality tonneau cover inside and out. 0 () w





Lift Assist Carpeted Interior Patented Palm Handle Low Profile Composite Clamp OEM Body Line Styling Trimless Edge Scissor Hinge for Improved Fit Weather-Resistant Seal Interior Light Keyless Entry







TUNCER




# **LSII**<sup>™</sup> Tonneau Cover Series

TOPE

### Quality, Styling and Function

The LSII Series tonneau offers OEM body style lines, premium components and a Lift Assist System that allows user-friendly opening to everyone. Our original tonneau, this Series has stood the test of time and is one of the best selling units ever produced.







Lift Assist Carpeted Interior Patented Palm Handle Low Profile Composite Clamp OEM Body Line Styling Weather-Resistant Seal

See model comparison chart for optional features and specifications.









# Z Truck Cap Series

# Aesthetics That Define Your Lifestyle

Our premium cap model features top to bottom aerodynamic engineering and contemporary styling. From recessed side windows, all-glass rear door, and LED third brake light to the OEM quality door handle and lock, the Z Series cap defines your unique lifestyle.








Front Picture Window Tinted Screen-Vent Side Windows All Glass Rear Door with Slam Latch Fabric Headliner

See model comparison chart for optional features and specifications.









# **CX**<sup>™</sup> Truck Cap Series

# Style and Function to Fit Your Needs

The CX Series cap combines a unique combination of strength, style and function which provide both utility and beauty for any lifestyle. Recessed side windows, contour fitted rear door and LED brake light provide automotive quality features.

alit?








Front Picture Window Dark Tint Side Windows Mitered Radius Half-Sliders Heavy-Duty Rear Door

See model comparison chart for optional features and specifications.





Vented Windoor Outdoorsman Package (Option)





# **MX**<sup>™</sup> Truck Cap Series

NELKOHA

12kcm

# In a Class of Its Own

SILVERROO

Versatility and function define the MX Series cap. Its mid-high roof provides more headroom and storage capacity while offering easier access to your gear. The walk-in door option provides effortless access plus better line-of-sight for users who pull trailers of any kind.





# **V**<sup>™</sup> Truck Cap Series

### Classic Style and Value

Value-minded users take notice. The V Series offers traditional styling with smooth, clean body lines and numerous window options, all value priced. This model is the right choice for many customers who want quality with economy. DOLORADO D





Front Picture Window Dark Tint Side Windows Radius Half-Sliders

See model comparison chart for optional features and specifications.











# **TW**<sup>™</sup> Truck Cap Series

220 1500

### Aerodynamic Styling and Large Capacity

This classic wedge design takes full advantage of the shape and capacity of your truck bed. Maximum head room, easy access, and aerodynamic styling make the TW Series perfect for hauling gear while providing efficient air-flow up and over any camper, trailer or boat.





Front Picture Window Dark Tint Side Windows Radius Half-Sliders Heavy-Duty Rear Door

See model comparison chart for optional features and specifications.



(Option)









# Blue Book Value – Gas Mileage Savings



# Do truck caps and tonneau covers raise the resale value of trucks?

# You Bet They Do!

Here are numbers we crunched on the Kelley Blue Book website:

A two year old full-size truck, 25,000 miles, excellent condition:

without cap or cover = \$8,860 private party \$6,125 trade-In

- with cap = \$9,120 private party \$6,335 trade-In
- with hard tonneau = \$9,065 private party \$6,235 trade-In

So in this case, a truck cap added about \$210-\$260 value to the resale, while a hard tonneau cover added \$200!

# Do tonneau covers affect the fuel economy of trucks?\*

# Yes!

If the cost of gas was \$3.00 per gallon... and if your truck averaged 15 MPG... and if monthly you drove 1,200 miles...

# A 10% gas mileage savings would yield the following:

Your estimated gas mileage increase will be 1.50 MPG, making your new estimated fuel economy 16.50 MPG.

Your estimated dollar savings are:						
Monthly\$ 21.82	5 Years\$ 1,309.20					
Annually\$ 261.84	10 Years\$2,618.40					
3 Years\$ 785.52						

\* Information is based on a study conducted by Western New England College of Mechanical Engineering.

# Warranty



# Our Promise to You

A.R.E. warrants to the original purchaser that all fiberglass lids and caps will be structurally free from defects in material and workmanship for as long as you own it. The painted finish of your fiberglass cap or lid is covered under warranty against defects in workmanship and abnormal fading for as long as you own the product and the original truck.

See your A.R.E. dealer for the complete warranty statement.

# Limited Lifetime Warranty



# **Complementary Products**



A rugged bedliner that offers unmatched style and functionality to your truck bed in combination with any A.R.E. cap or cover. Our interior liner matches the BedRug.



This sliding bed system provides easy access to anything you haul in your truck bed. Adding a BedSlide gives you the best in security and accessibility.



Racks and accessories will help you store your stuff on top of your A.R.E. cap, creating more room inside the truck bed for additional cargo and equipment.



Designed to carry the heavier loads overhead, such as lumber, drywall or other heavy items, Kargo Master is the choice for you.



Very easy to install and remove, SuperNet<sup>™</sup> keeps your cargo secure and everything in its place. It fits most pickup trucks.



A.R.E. manufactures a full line of commercial truck caps to professionally outfit your truck. Contact your local A.R.E. dealer for more information.

# Features, Options & Specifications



• :	- Standard Features • = Optional Features	z	СХ	МХ	V	TW	LSX	LSII
а	Side Toolbox							
b	Tilt-Down Front Window							
	Front Picture Window	•	•	•	•	•		
	Sliding Front Window							
С	Compression Front Boot*							
	Front Vista Glass (not a skylight)			•				
	Dark Tint Side Window	•	•	•	•	•		
	Half-Slider Side Window				•	•		
d	F2 Mitered Half-Slider Side Window		•	•				
	SV Screen-Vent Side Window	•						
	Single Bay Side Window							
	Dark Tint Side Win-Door							
f	Vented Win-Door – Outdoorsman Option							
g	Side Privacy Door							
	Rear Privacy Door							
	Single T-Lock Heavy-Duty Rear Door		•	•	•	•		
	Double T-Lock Heavy-Duty Rear Door							
	All Glass Rear Door	•						
	Full Fiberglass Walk-in Door							
h	LED Dome Light (battery)							
	12-volt Dome Light						•	
	LED Prop Light™ (battery)							
	Sport Wing							
	Sport Wing with Brake Light							
k	Remote Keyless Entry						•	
	Remote Keyless Entry with Hardware Shroud							
	Sol-A-Ray Keyless Entry with Automatic LED Light				CHOICE #2			
m	Hardware Shroud with 12-volt Light							
n	Black Palm Handle							
0	12-volt Power Strip							
р	Interior Clothes Rod							
	Fabric Headliner	•					•	•
q	Yakima Roof Rack							

### Note: not all options are available for all trucks.

A.R.E. maintains the right to add, delete, or change suppliers and/or designs of options when necessary to maintain or improve the overall quality without written notice.

\* Cannot guarantee watertight seal

			d	
		k area		
T				
	Specifications	Max. Height from Baserail	Min. Rear Door Clearance	Approximate Gross Weight
	LSX & LSII			80–120 lbs.
	Z Full and Mid-Size Mini	23" 20"	32" 29.5"	180 lbs. 130 lbs.
q	EX Full and Mid-Size Mini Walk-in Door	23" 20"	36" 33.5"	175 lbs. 130 lbs. 62 lbs.
	MX Full and Mid-Size Mini Walk-in Door	28.5" 26"	38" 35"	190 lbs. 150 lbs. 62 lbs.
al	V Full and Mid-Size Mini	23" 20"	36" 33.5"	175 lbs. 130 lbs.
	TW Full and Mid-Size	31"	45"	195 lbs.

155 lbs.

39"

28.5"

Mini





www.4are.com